## Rethinking Post-Acute Care Under ACOs and Bundled Payments

Mary Ann O'Connor, President & CEO VNA Care Network Foundation and Affiliates March 18, 2014



### Atrius Health

Seven leading community-based groups have joined together as Atrius Health, a non-profit alliance, to transform the delivery of health care in eastern and central Massachusetts. Building on our long and proud history of high quality care

- Granite Medical
- Dedham Medical Associates
- Harvard Vanguard Medical Associates
- Reliant Medical Group
- Southboro Medical Group
- South Shore Medical Center
- VNA Care Network & Hospice Foundation

Atrius Health medical groups serve more than 1 million adult and pediatric patients in over 3.5 million visits annually to 50 practice locations. Our medical groups include more than 1,000 physicians and 2,100 other medical professionals, with a combined total of almost 8,200 employees



#### Integration of Best Practice with PC Practice



aved Outcomes

Behavioral Health Telephonic Follow up

Immunization Advance Care Planning

Falls Risk Assessment/ Intervention-Sure Steps

Exacerbation of Condition
Telehealth

MD Follow up Appointment (5 - 7 days)

Front Loading (60% within 3 wks)

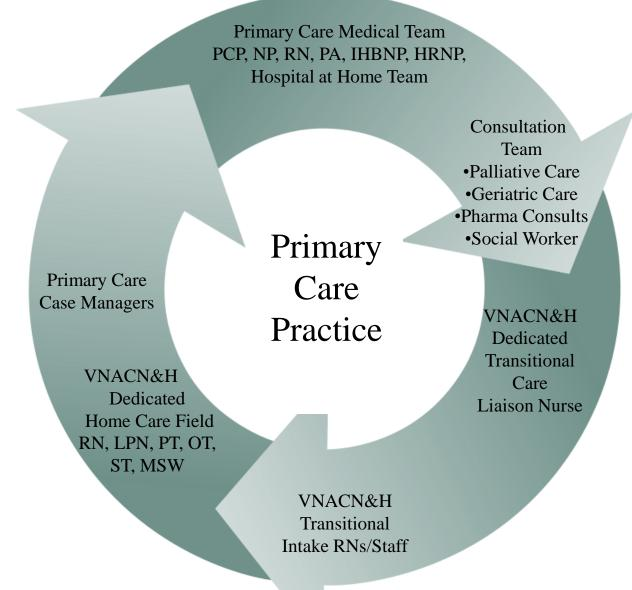
Medical Reconciliation/Review

(within 48hrs/documented in EMR)

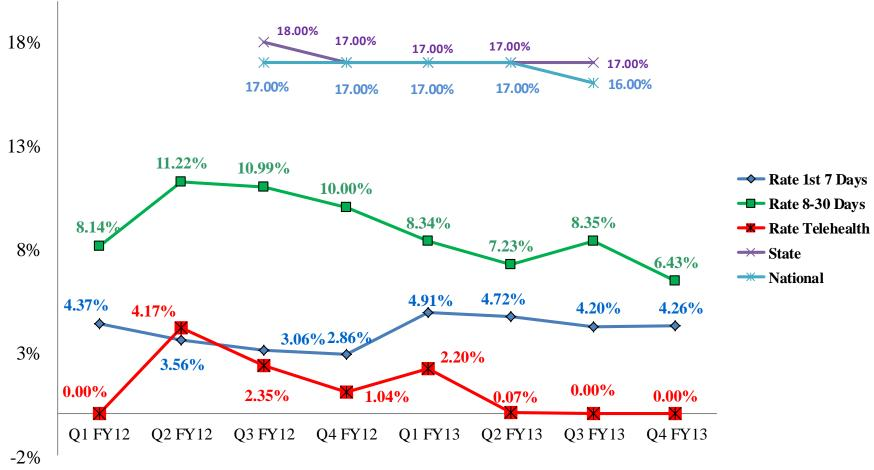
Personal Health Record

Community Support ID Health Literacy Risk Stratification Patient Engagement

#### INTEGRATION MODEL



# VNA Care Network & Hospice – Atrius Metrics Rehospitalization Rate



\*Note:

- Rehospitalizations are calculated by dividing # patients admitted to Hospital by total Medicare patients served whether or not they originally came from a hospital
- Rehospitalizations do not include hospice patients

- VNA Care Network rehospitalization rate was 29% in December 2011
- State & National Average unavailable for Q4 FY13
- Rate for Telehealth is measuring admissions for the first 30 days

### "Most Promising Innovations"

- Best Practice Redesign
- Advanced Urgent Care
- Advanced Telehealth
- Clinically Home- acute care admissions in the home setting
- ED Diversion Program
- Behavioral Health Program



### Our Care Model



Patient Arrives at ED.



Patient Identified as Clinically Home Candidate.



Clinically Home MD Assessment.



Clinically Home MD Admits Patient. Patient Meets With Clinically Home Greeter.



Welcome Home.



Setup Home Hospital Unit.



Clinically Home NP Visit.



Provide Additional Care as Needed.



PCP Office Visit.



Recuperative Period.



Transfer Patient and Medical Records Back to PCP.



Your Home. Our Hospital.

LEGEND







#### Bringing online healthcare to life.

235 Promenade Street, Suite 130 Providence, Rhode Island 02908

+1(401)684-1064 www.nalarihealth.com





### Behavioral Health Program Structure

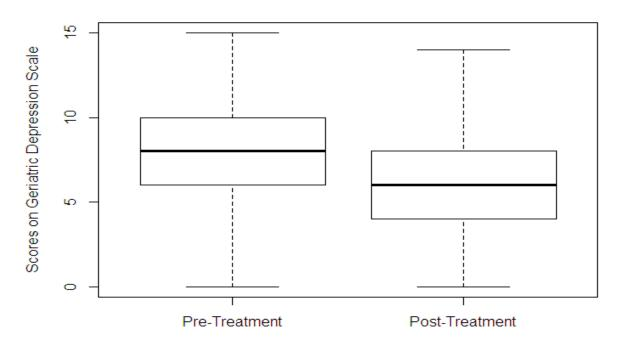
- Team composition: Psychiatrists, Psychiatric Nurse Practitioners,
   Psychiatric CNS and Psychiatric Home Care Nurses
- Care planning components are driven by the comprehensive assessment including OASIS C items and specific behavior assessment items
- Predictive model algorithm for screening under care and EBP tools for evaluation
- PHQ 2, PHQ9, Hamilton Anxiety, SAD Persons (suicide risk), GDS, and Mini Cog and FAST for dementia; MANIA scale for Bi-Polar disorders and BPRS for Schizophrenia.
- Evidence based clinical protocols & visit guidelines are utilized from best practice in psychiatric care management guidelines for homebound individuals:
  - Use of combination therapy including treatment, psychopharmacology consults, and CBT (Cognitive Behavioral Therapy) counseling.

### 2012 Results

The mean level of depressive symptoms at start of care was 7.88 (s=3.21) points on the 15 point GDS scale and at post treatment the mean was 6.28 (s=3.35), which was a statistically significant improvement

Box-Plot of Pre-and Post-Treatment Scores on the Geriatric Depression Scale

#### Geriatric Depression Scores by Treatment Period



### **Emergency Room Partnership**

#### **GOALS**

- To create a clinical partnership that will:
  - Decrease LOS
  - Decrease preventable readmissions
  - Avoid social admissions
  - Reduce short stay (24–48 hour) hospitalizations

# Successful Emergency Room Partnerships: Essential Program Components

- Clear identification of project leadership
- Dedicated home care resource for pilot
- Evidence based screening tool to identify aftercare needs
- Build awareness of home care capabilities
  - "Think Homecare" campaign
- Direct admissions from ED to home
- Identify home care needs for patients admitted from ED
  - Early identification to reduce LOS
- Data sharing
- Practice improvement opportunities to devise new approaches

### **Questions?**

Mary Ann O'Connor

President & CEO VNA Care Network & Hospice, Inc 508-751-6810

moconnor@vnacarenetwork.org